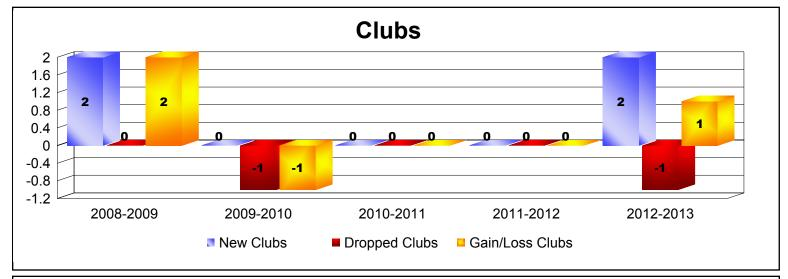
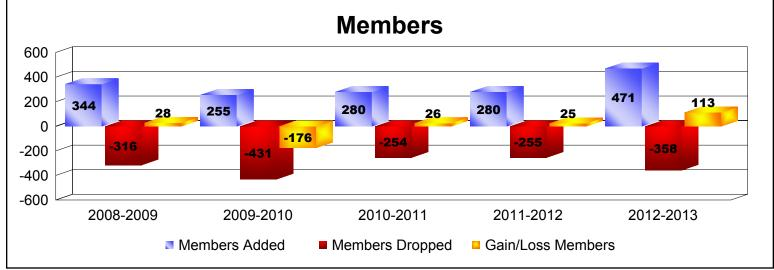
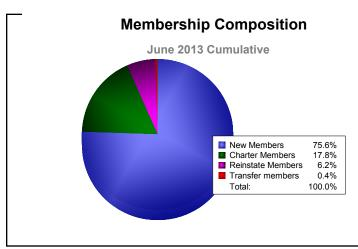
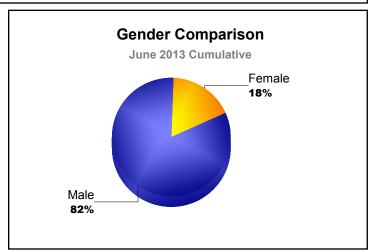
District 300B2 As of June 2013 Cumulative

Year	New Clubs	Dropped Clubs	Gain/ Loss Clubs	New Members	Charter Members	Reinstate Members	Transfer Members	Total Member Added	Total Members Dropped	Gain/ Loss Members
2008-2009	2	0	2	253	70	16	5	344	-316	28
2009-2010	0	-1	-1	238	0	9	8	255	-431	-176
2010-2011	0	0	0	248	0	27	5	280	-254	26
2011-2012	0	0	0	260	0	14	6	280	-255	25
2012-2013	2	-1	1	356	84	29	2	471	-358	113
Average	1	0	0	271	31	19	5	326	-323	3









MBR0065 Page 1 of 1 9/12/2013 11:18:57AM